

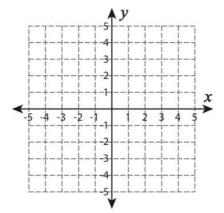
IDENTIFYING TYPES OF SLOPES

NAME:

DATE:

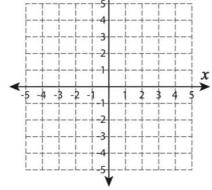
Draw a line through the point for the type of slope given.

1) Positive Slope

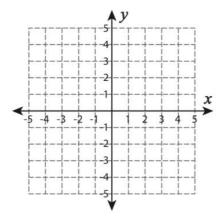


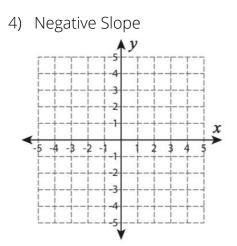
Undefined Slope

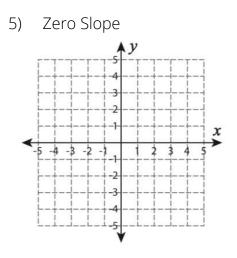
 [↑]
 ^y

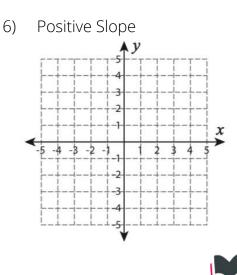


3) Negative Slope









WORKSHEETS.SCHOOL